ANNA UNIVERSITY, CHENNAI 600 025

UNIVERSITY DEPARTMENTS

REGULATIONS - 2013

M.E. VLSI DESIGN

CURRICULUM AND SYLLABUS I TO IV SEMESTERS (FULL TIME)

SEMESTER I

| SL. NO | COURSE CODE | COURSE TITLE | L | Т | Ρ | С | | |
|-----------|----------------|--|----|---|---|----|--|--|
| THEO | THEORY | | | | | | | |
| 1 | AP8152 | Analog Integrated Circuit Design | 3 | 0 | 0 | 3 | | |
| 2 | AP8154 | Statistical Signal Processing | 3 | 0 | 0 | 3 | | |
| 3 | MA8163 | Advanced Applied Mathematics | 3 | 1 | 0 | 4 | | |
| 4 | VL8151 | CAD for VLSI Circuits | 3 | 0 | 0 | 3 | | |
| 5 | VL8152 | Digital CMOS VLSI Design | 3 | 0 | 0 | 3 | | |
| | | Elective I | 3 | 0 | 0 | 3 | | |
| PRAC | TICAL | A State of the second sec | | | | | | |
| 7 | VL8111 | VLSI Design Laboratory | 0 | 0 | 4 | 2 | | |
| | | TOTAL | 18 | 1 | 4 | 21 | | |

SEMESTER II

| SL. NO | COURSE CODE | COURSE TITLE | L | т | Р | С | | |
|-----------|----------------|---|----|---|---|----|--|--|
| THEORY | | | | | | | | |
| 1 | AP8252 | Digital Image Processing | 3 | 0 | 2 | 4 | | |
| 2 | VL8251 | Data Converters | 3 | 0 | 0 | 3 | | |
| 3 | | Elective II | 3 | 0 | 0 | 3 | | |
| 4 | | Elective III | 3 | 0 | 0 | 3 | | |
| 5 | | Elective IV | 3 | 0 | 0 | 3 | | |
| 6 | | Elective V | 3 | 0 | 0 | 3 | | |
| PRACI | FICAL | the second se | | | | | | |
| 7 | VL8211 | VLSI Design Laboratory II | 0 | 0 | 4 | 2 | | |
| - | | TOTAL | 18 | 1 | 4 | 21 | | |

SEMESTER III


| SL. NO | COURSE CODE | COURSE TITLE | L | т | Р | С |
|-----------|----------------|----------------------|---|---|----|----|
| THEOR | RY | | | | | |
| 1 | | Elective VI | 3 | 0 | 0 | 3 |
| 2 | | Elective VII | 3 | 0 | 0 | 3 |
| 3 | | Elective VIII | 3 | 0 | 0 | 3 |
| PRACT | ICAL | | | | | |
| 4 | VL8311 | Project Work Phase I | 0 | 0 | 12 | 6 |
| | | TOTAL | 9 | 0 | 12 | 15 |
| - | | | | | • | A |

DIRECTOR Centre For Academic Courses Anna University, Chennal-800 025.

SEMESTER IV

| SL. NO | COURSE CODE | COURSE TITLE | L | Т | Ρ | С |
|-----------|----------------|-----------------------|---|---|----|----|
| PRAC | TICAL | | | | | |
| 1 | VL8411 | Project Work Phase II | 0 | 0 | 24 | 12 |
| | • | TOTAL | 0 | 0 | 24 | 12 |

TOTAL CREDITS TO BE EARNED FOR THE AWARD OF DEGREE:69



Attested

DIRECTOR Centre For Academic Courses Anna University, Chennal-800 025.

UNIVERSITY DEPARTMENTS ANNA UNIVERSITY, CHENNAI 600 025

REGULATIONS - 2013

M.E. VLSI DESIGN

CURRICULUM I TO VI SEMESTERS (PART - TIME)

SEMESTER I

| SL. NO | COURSE CODE | COURSE TITLE | | L | Т | Ρ | С |
|-----------|----------------|----------------------------------|-------|---|---|---|----|
| THEO | RY | | | | | | |
| 1. | MA8163 | Advanced Applied Mathematics | | 3 | 1 | 0 | 4 |
| 2. | VL8152 | Digital CMOS VLSI Design | | 3 | 0 | 0 | 3 |
| 3. | AP8152 | Analog Integrated Circuit Design | | 3 | 0 | 0 | 3 |
| | | | TOTAL | 9 | 1 | 0 | 10 |

SEMESTER II

| SL. NO | COURSE CODE | COURSE TITLE | 6 | т | Ρ | С |
|-----------|----------------|-----------------|---|---|---|---|
| THEO | RY | | | | | |
| 1. | VL8251 | Data Converters | 3 | 0 | 0 | 3 |
| 2. | | Elective I | 3 | 0 | 0 | 3 |
| 3. | | Elective II | 3 | 0 | 0 | 3 |
| | | TOTAL | 9 | 0 | 0 | 9 |

SEMESTER III

| SL. NO | COURSE CODE | COURSE TITLE | L | т | Ρ | С |
|-----------|----------------|-------------------------------|---|---|---|----|
| THEO | RY | | | | | |
| 1. | AP8154 | Statistical Signal Processing | 3 | 0 | 0 | 3 |
| 2. | VL8151 | CAD for VLSI Circuits | 3 | 0 | 0 | 3 |
| 3. | | Elective III | 3 | 0 | 0 | 3 |
| PRAC | TICAL | | | | | |
| 4. | VL8111 | VLSI Design Laboratory I | 0 | 0 | 4 | 2 |
| | | TOTAL | 9 | 0 | 4 | 11 |

Attested

DIRECTOR Centre For Academic Courses Anna University, Chennal-800 025.

SEMESTER IV

| SL. NO | COURSE CODE | COURSE TITLE | L | Т | Ρ | С |
|-----------|----------------|---------------------------|---|---|---|----|
| THEO | RY | | | | | |
| 1. | AP8252 | Digital Image Processing | 3 | 0 | 2 | 4 |
| 2. | | Elective IV | 3 | 0 | 0 | 3 |
| 3. | | Elective V | 3 | 0 | 0 | 3 |
| PRAC | TICAL | | | | | |
| 4. | VL8211 | VLSI Design Laboratory II | 0 | 0 | 4 | 2 |
| | | TOTAL | 9 | 1 | 4 | 12 |

SEMESTER V

| SL. NO | COURSE CODE | COURSE TITLE | L | Т | Р | С |
|-----------|----------------|----------------------|---|---|----|----|
| THEO | RY | A LINIVE C | | | | |
| 1. | | Elective VI | 3 | 0 | 0 | 3 |
| 2. | | Elective VII | 3 | 0 | 0 | 3 |
| 3. | | Elective VIII | 3 | 0 | 0 | 3 |
| PRAC | TICAL | | | | | |
| 4. | VL8311 | Project Work Phase I | 0 | 0 | 12 | 6 |
| | | TOTAL | 9 | 0 | 12 | 15 |

SEMESTER VI

| SL. NO | | COURSE TITLE | L | т | Ρ | С |
|-----------|--------|---|---|---|----|----|
| PRAC | TICAL | the second se | | | | |
| 1. | VL8411 | Project Work Phase II | 0 | 0 | 24 | 12 |
| | | TOTAL | 0 | 0 | 24 | 12 |

TOTAL CREDITS TO BE EARNED FOR THE AWARD OF DEGREE = 69

Attested

DIRECTOR Centre For Academic Courses Anna University, Chennal-800 025.

LIST OF ELECTIVES

| SL. | COURSE | | L | т | Р | С |
|-----|--------|---|----|---|---|---|
| NO. | CODE | COURSE TITLE | L | I | г | C |
| 1. | VL8001 | Advanced MOSFET Modelling | 3 | 0 | 0 | 3 |
| 2. | VL8002 | Design of Analog Filters and Signal Conditioning Circuits | 3 | 0 | 0 | 3 |
| 3. | AP8071 | Advanced Microprocessors and Microcontrollers | 3 | 0 | 0 | 3 |
| 4. | AP8072 | Artificial Intelligence and Optimization Techniques. | 3 | 0 | 0 | 3 |
| 5. | AP8073 | Design and Analysis of Algorithms | 3 | 0 | 0 | 3 |
| 6. | AP8076 | Hardware Software Co-Design | 3 | 0 | 0 | 3 |
| 7. | AP8078 | Introduction to MEMS System Design | 3 | 0 | 0 | 3 |
| 8. | AP8079 | Nonlinear Signal Processing | 3 | 0 | 0 | 3 |
| 9. | AP8080 | RF System Design | 3 | 0 | 0 | 3 |
| 10. | AP8081 | Selected Topics in ASIC Design | 3 | 0 | 0 | 3 |
| 11. | AP8082 | Selected Topics in IC Design | 3 | 0 | 0 | 3 |
| 12. | AP8083 | Signal Integrity for High Speed Design | 3 | 0 | 0 | 3 |
| 13. | AP8084 | Wireless Sensor Networks | 3 | 0 | 0 | 3 |
| 14. | AP8151 | Advanced Digital System Design | 3 | 0 | 0 | 3 |
| 15. | AP8153 | Embedded Systems Design | 3 | 0 | 0 | 3 |
| 16. | AP8251 | Digital Control Engineering | 3 | 0 | 0 | 3 |
| 17. | IF8151 | Advanced Computer Architecture | 3 | 0 | 0 | 3 |
| 18. | VL8071 | Low Power VLSI Design | 3 | 0 | 0 | 3 |
| 19. | VL8072 | Solid State Device Modeling and Simulation | 3 | 0 | 0 | 3 |
| 20. | VL8073 | Testing of VLSI Circuits | 3 | 0 | 0 | 3 |
| 21. | VL8074 | VLSI Signal Processing | 3 | 0 | 0 | 3 |
| | | COGRESS THROUGH KNOWLED | GE | | | |

Attested

۵ 1.10 DIRECTOR Centre For Academic Courses Anna University, Chennai-600 025.

AP8152

ANALOG INTEGRATED CIRCUIT DESIGN

OBJECTIVES:

Analog circuits play a very crucial role in all electronic systems and due to continued miniaturization, many of the analog blocks are not getting realized in CMOS technology. The most important building blocks of all CMOS analog ICs will be the topic of study in this course. The basic principle of operation, the circuit choices and the tradeoffs involved in the MOS transistor level design common to all analog CMOS ICs will be discussed in this course. The specific design issues related to single and multistage voltage, current and differential amplifiers, their output and impedance issues, bandwidth, feedback and stability will be dealt with in detail.

UNIT I SINGLE STAGE AMPLIFIERS

Basic MOS physics and equivalent circuits and models, CS,, CG and Source Follower cascode and folded cascade configurations, differential amplifiers and current mirror configurations.

UNIT II HIGH FREQUENCY AND NOISE OF CHARACTERISTICS AMPLIFIERS

Current mirrors, cascode stages for current mirrors, current mirror loads for differential pairs. Miller effect, association of poles with nodes, frequency response of CS, CG and source follower, cascode and differential pair stages Statistical characteristics of noise, noise in single stage amplifiers, noise in differential amplifiers.

UNIT III FEEDBACK AND OPERATIONAL AMPLIFIERS

Properties and types of negative feedback circuits, effect of loading in feedback networks, operational amplifier performance parameters, One-stage Op Amps, Two-stage Op Amps, Input range limitations, Gain boosting, slew rate, power supply rejection, noise in Op Amps.

UNIT IV STABILITY AND FREQUENCY COMPENSATION

General considerations, Multipole systems, Phase Margin, Frequency Compensation, Compensation of two stage Op Amps, Slewing in two stage Op Amps, Other compensation techniques.

UNIT V BANDGAP REFERENCES

supply independent biasing, temperature independent references, PTAT current generation, Constant-Gm Biasing.

REFERENCES:

- 1. Behzad Razavi, "Design of Analog CMOS Integrated Circuits", Tata McGraw Hill, 2001
- 2. Willey M.C. Sansen, "Analog Design Essentials", Springer, 2006.
- 3. Grebene, "Bipolar and MOS Analog Integrated circuit design", John Wiley & sons, Inc., 2003.
- 4. Phillip E.Allen, DouglasR.Holberg, "CMOS Analog Circuit Design", Second edition, Oxford University Press, 2002
- 5. Recorded lecture available at http://www.ee.iitm.ac.in/~ani/ee5390/index.html
- Jacob Baker "CMOS: Circuit Design, Layout, and Simulation, Third Edition", Wiley IEEE Press 2010 3rd Edition

OUTCOMES:

• Ability to carry out the design of single and two stage operational amplifiers and voltage references, and determine the device dimensions of each MOSFETs involved.

Attested

Centre For Academic Courses Anna University, Chennal-800 025

L T P C 3 0 0 3

12

9

9

6

TOTAL: 45 PERIODS

AP8154

STATISTICAL SIGNAL PROCESSING

OBJECTIVES:

- To introduce the basics of random signal processing
- Conceptwise introduction to estimation and prediction theory
- To know about adaptive filtering and it's applications
- A brief overview of the processing of speech signals

UNIT I INTRODUCTION TO RANDOM SIGNAL PROCESSING

Discrete Random Processes- Ensemble Averages, Stationary processes, Bias and Estimation, Autocovariance, Autocorrelation, Parseval's theorem, Wiener-Khintchine relation, White noise, Power Spectral Density, Spectral factorization, Filtering Random Processes, Special types of Random Processes – ARMA, AR, MA – Yule-Walker equations.

UNIT II SPECTRAL ESTIMATION

Estimation of spectra from finite duration signals, Nonparametric methods - Periodogram, Modified periodogram, Bartlett, Welch and Blackman-Tukey methods, Parametric method, AR (p) spectral estimation and detection of Harmonic signals, MUSIC algorithm.

UNIT III LINEAR ESTIMATION AND PREDICTION

Linear Prediction of Signals-Forward and Backward Predictions, Solution to Prony's normal equation, Levinson Durbin Algorithm, Lattice filter realization of prediction error filters. Linear Minimum Mean-Square Error (LMMSE) Filtering: Wiener Hopf Equation, FIR Wiener filter, Noise Cancellation, Causal IIR Wiener filter, Noncausal IIR Wiener filter, Discrete Kalman filter

UNIT IV ADAPTIVE FILTERS

FIR adaptive filters – adaptive filter based on steepest descent method- Widrow-Hopf LMS algorithm, Normalized LMS algorithm, Adaptive channel equalization, Adaptive echo cancellation, Adaptive noise cancellation, RLS adaptive algorithm.

UNIT V APPLICATION OVERVIEW-SPEECH PROCESSING

Speech Fundamentals: Articulatory Phonetics – Production and Classification of Speech Sounds; Acoustic Phonetics – acoustics of speech production; Short-term Fourier transform (STFT): overview of Fourier representation, non-stationary signals, development of STFT, transform and filter-bank views of STFT; Short time Homomorphic Filtering of Speech; Linear Prediction (LP) analysis: Basis and development, Levinson-Durbin's method, normalized error, LPC spectrum.

REFERENCES:

- 1. Monson H. Hayes, "Statistical Digital Signal Processing and Modeling", John Wiley and Sons, Inc, Singapore, 2002.
- 2. Lawrence Rabiner and Biing-Hwang Juang, "Fundamentals of Speech Recognition", Pearson Education, 2003.
- 3. Dimitris G. Manolakis and Vinay K .Ingle, "Applied Digital Signal Processing", Cambridge University Press, 2011.
- 4. L.R. Rabiner and R.W. Schafer, "Introduction to Digital Speech Processing" (Foundations and Trends in Signal Processing), Now Publishers Inc., USA, 2007.

OUTCOMES:

- Well equipped with the concepts of random signal processing
- Prediction and Estimation concepts are well understood
- Aware of adaptive filters and their applications
- Gather basic knowledge about speech signal processing

Centre For Academic Courses Anna University, Chennal-800 025

Attested

TOTAL: 45 PERIODS

9

9

9

9

MA8163

ADVANCED APPLIED MATHEMATICS

L T P C 3 1 0 4

OBJECTIVES:

- To encourage students to develop a working knowledge of the central ideas of linear algebra;
- To study and understand the concepts of probability and random variable of the various functions;
- understand the notion of a Markov chain, and how simple ideas of conditional probability and matrices can be used to give a thorough and effective account of discrete-time Markov chains;
- To formulate and construct a mathematical model for a linear programming problem in real life situation;
- Introduce the Fourier Transform as an extension of Fourier techniques on periodic functions and to solve partial differential equations;

OUTCOMES:

On successful completion of this course, all students will have developed knowledge and understanding in the fields of linear algebra, probability, stochastic process, linear programming problem and fourier transform

UNIT I LINEAR ALGEBRA

Vector spaces – norms – Inner Products – Eigenvalues using QR transformations – QR factorization - generalized eigenvectors – Canonical forms – singular value decomposition and applications - pseudo inverse – least square approximations --Toeplitz matrices and some applications.

UNIT II ONE DIMENSIONAL RANDOM VARIABLES

Random variables - Probability function – moments – moment generating functions and their properties – Binomial, Poisson, Geometric, Uniform, Exponential, Gamma and Normal distributions – Function of a Random Variable.

UNIT III RANDOM PROCESSES

Classification – Auto correlation - Cross correlation - Stationary random process – Markov process – Markov chain - Poisson process – Gaussian process.

UNIT IV LINEAR PROGRAMMING

Formulation – Graphical solution – Simplex method – Two phase method - Transportation and Assignment Models

UNIT V FOURIER TRANSFORM FOR PARTIAL DIFFERENTIAL EQUATIONS

Fourier transforms: Definitions, properties-Transform of elementary functions, Dirac Delta functions – Convolution theorem – Parseval's identity – Solutions to partial differential equations: Heat equations, Wave equations, Laplace and Poison's equations.

TEXT BOOKS:

- 1. Bronson, R.Matrix Operation, Schaum's outline series, McGrawHill, Newyork (1989).
- 2. Oliver C. Ibe, "Fundamentals of Applied Probability and Random Processes, Academic Press, (An imprint of Elsevier), 2010.
- 3. Taha H.A. "Operations Research : An introduction" Ninth Edition, Pearson Education, Asia, New Delhi 2012.
- 4. Sankara Rao, K. "Introduction to partial differential equations" Prentice Hall of India, pvt, Ltd, New Delhi, 1997.

REFERENCES:

- 1. Andrews,L.C. and Philips.R.L. "Mathematical Techniques for engineering and scientists", Printice Hall of India,2006.
- 2. O'Neil P.V. "Advanced Engineering Mathematics", (Thomson Asia pvt ltd, Singapore) 2007,

TOTAL: 45+15:60 PERIODS

(9+3)

(9+3)

(9+3)

(9+3)

(9+3)

VL8151

CAD FOR VLSI CIRCUITS

LTPC 3003

OBJECTIVES:

The design of all VLSI circuits is carried out by making extensive use Computer Aided Design (CAD) VLSI design tool. Due to continuous scaling of semiconductor technology, most of the VLSI designs employ millions of transistors and circuits of this size can only be carried out with the aid of CAD VLSI design tools. The VLSI design professional needs to have a good understanding of the operation of these CAD VLSI design tools as these are developed primarily for and by the VLSI design professionals. As part of the present introductory course the principles of operation of all the important modules that go into the construction of a complete VLSI CAD tool will be discussed. These include the design flow organization for VLSI, the standard cell based synthesis methodologies for digital VLSI, floor planning and placement principles and related topics will all be covered.

VLSI DESIGN METHODOLOGIES UNIT I

Introduction to VLSI Design methodologies - Review of Data structures and algorithms - Review of VLSI Design automation tools - Algorithmic Graph Theory and Computational Complexity - Tractable and Intractable problems - general purpose methods for combinatorial optimization.

UNIT II **DESIGN RULES**

Layout Compaction - Design rules - problem formulation - algorithms for constraint graph compaction - placement and partitioning - Circuit representation - Placement algorithms - partitioning

UNIT III FLOOR PLANNING

Floor planning concepts - shape functions and floorplan sizing - Types of local routing problems -Area routing - channel routing - global routing - algorithms for global routing.

UNIT IV SIMULATION

Simulation - Gate-level modeling and simulation - Switch-level modeling and simulation -Combinational Logic Synthesis - Binary Decision Diagrams - Two Level Logic Synthesis.

UNIT V MODELLING AND SYNTHESIS

High level Synthesis - Hardware models - Internal representation - Allocation assignment and scheduling - Simple scheduling algorithm - Assignment problem - High level transformations.

REFERENCES

- 1. S.H. Gerez, "Algorithms for VLSI Design Automation", John Wiley & Sons, 2002.
- 2. N.A. Sherwani, "Algorithms for VLSI Physical Design Automation", Kluwer Academic Publishers, 2002.

OUTCOMES:

• In the VLSI industry, the both user and the developer of the VLSI tools must have a firm have a firm understanding of how these tools are developed and the constraints and limitation under which they an be operated successfully. After completing this course, students are expected to have completed one of the important prerequisites for professionals in the area of VLSI design.

Attested



9

9

9

9

9

TOTAL : 45 PERIODS

DIGITAL CMOS VLSI DESIGN

OBJECTIVE:

VL8152

This course deals comprehensively with all aspects of transitor level design of all the digital building blocks common to all CMOS microproceesors, DPSs, network processors, digital backend of all wireless systems etc.

The focus will on the transistor level design and will address all important issues related to size, speed and power consumption. The units are classified according to the important building and will introduce the principles and design methodology in terms of the dominant circuit choices, constraints and performance measures.

MOS TRANSISTOR PRINCIPLES AND CMOS INVERTER UNIT I

MOS(FET) Transistor Characteristic under Static and Dynamic Conditions, MOS Transistor Secondary Effects, Process Variations, Technology Scaling, CMOS Inverter - Static Characteristic, Dynamic Characteristic, Power, Energy, and Energy Delay parameters.

COMBINATIONAL LOGIC CIRCUITS UNIT II

Propagation Delays, Stick diagram, Layout diagrams, Examples of combinational logic design, Dynamic Logic Gates, Pass Transistor Logic, Power Dissipation, Low Power Elmore's constant. Design principles.

SEQUENTIAL LOGIC CIRCUITS UNIT III

Static Latches and Registers, Dynamic Latches and Registers, Timing Issues, Pipelines, Pulse and sense amplifier based Registers, Nonbistable Sequential Circuits.

UNIT IV ARITHMETIC BUILDING BLOCKS AND MEMORY ARCHITECTURES

Data path circuits, Architectures for Adders, Accumulators, Multipliers, Barrel Shifters, Speed and Area Tradeoffs, Memory Architectures, and Memory control circuits.

UNIT V INTERCONNECT AND CLOCKING STRATEGIES

Interconnect Parameters - Capacitance, Resistance, and Inductance, Electrical Wire Models, Timing classification of Digital Systems, Synchronous Design, Self-Timed Circuit Design.

REFERENCES:

- 1. Jan Rabaey, Anantha Chandrakasan, B Nikolic, "Digital Integrated Circuits: A Design Perspective". Second Edition, Feb 2003, Prentice Hall of India.
- 2. N.Weste, K. Eshraghian, "Principles of CMOS VLSI Design". Second Edition, 1993 Addision Wesley,
- 3. M J Smith, "Application Specific Integrated Circuits", Addisson Wesley, 1997
- 4. Jacob Baker "CMOS: Circuit Design, Layout, and Simulation, Third Edition", Wiley IEEE Press 2010 3rd Edition

OUTCOMES:

- The student should able to carry out transistor level hand calculation based design of the most important building blocks used in digital CMOS VLSI circuits.
- The student would have developed strong understanding of the design methodology and tradeoffs of the various circuit choices for each of all the blocks discussed.

Attested

Centre For Academic Courses Anna University, Chennal-600 025

9

12

9

LTPC 3003

9

9

TOTAL: 45 PERIODS

VL8111

OBJECTIVES:

The laboratory based study for the entire program is clubbed under three categories. One is the FPGA based design methodology, the seond is the simulation of analog building blocks, and analog and digital CAD design flow. Experiments pertailing to the former two topics are covered in this lab course and those pertining to the latter will be covered in VLSI Design Lab II.

FPGAs are important platform used throughout the industry both in their own right in building complete systems. They are also used as validation/verifcatio platoforms prior to undertaking cost and time intensive design and fabrication of custom VLSI designs. Starting from high level design entry in the form VHDL/Verilog codes, the students will be carrying out out complete hardware level FPGA validation of important digital algorithms. In addition, excercises on the SPICE simulation of the basic CMOS analog building blocks will be carried out.

OUTCOME:

After completing this course, given a digital system specification, the student should be able to map it onto FPGA paltform and carry out a series of validations design starting from design entry to hardware testing. In addition, the student also will be able todesign and carry out time domain and frequency domain simulations of simple analog building blocks, study the pole zero behavious of feedback based circuits and comupute the input/output impedances.

Design Entry Using VHDL or Verilog examples for Digital circuit descriptions using HDL languages sequential, concurrent statements and structural description.

- Understanding Synthesis principles. Back annotation.
- Test vector generation and timing analysis of sequential and combinational logic design realized using HDL languages.
- FPGA real time programming and I/O interfacing.
- Interfacing with Memory modules in FPGA Boards.
- Verification of design functionality implemented in FPGA by capturing the signal in DSO.
- Real time application development.

TOTAL : 60 PERIODS

AP8252

DIGITAL IMAGE PROCESSING

OBJECTIVES

- To understand the techniques for image enhancement.
- To understand techniques for image segmentation.
- To understand the techniques for compression.

OUTCOMES:

- To be able to design and implement image enhancement schemes.
- To be able to design and implement compression schemes.
- To be able to design and implement restoration schemes.
- To be able to design and implement segmentation schemes.

UNIT I IMAGE REPRESENTATION

Image representation-Image Basis Functions- Two dimensional DFT- Discrete Cosine Transform-Walsh- Hadamard transform-Wavelet transform- Principal component analysis.

9+6



L T P C 3 0 2 4

UNIT II IMAGE ENHANCEMENT AND RESTORATION

Gray level transformation techniques- Spatial domain techniques - Half toning, Median filtering, contrast stretching, Histogram Equalization- Frequency domain techniques - Weiner filtering-Homomorphic filtering- PSFs for different forms of blur - noise models- color image processing.

UNIT III **IMAGE SEGMENTATION**

Segmentation - Similarity and dissimilarity methods- Thresholding - Edge based and Region based methods- Hough transform- Morphological operations - Clustering methods.

UNIT IV **IMAGE COMPRESSION**

Source coding techniques - Run length coding - Shannon-Fano coding- Huffman coding- Arithmetic coding- LZW coding - Transform and Predictive compression methods - Vector quantization- case studies - JPEG-MPEG.

UNIT V SIMULATION

Implementation of Image processing algorithms - Image Enhancement - Restoration- Segmentation-Coding techniques- Applications.

TOTAL: 45+30=75 PERIODS

REFERENCES:

- 1. Gonzalez R. C. and Woods R.E., "Digital Image Processing", 3rd Edition, Prentice-Hall, 2008.
- 2. Jain A.K., "Fundamentals of Digital Image Processing", PHI Learning Private Ltd., 1989.
- 3. William K. Pratt, "Digital Image Processing", John Wiley, 4th Edition, 2007.
- 4. Sonka M, "Image Processing, Analysis and Machine Vision", Vikas Publishing Home (Thomson) 2001.
- 5. Schalkoff R.J., "Digital Image Processing & Computer Vision", John Wiley & Sons, 1992.
- 6. Richard O. Duda, Peter E. Hart and David G. Stork., "Pattern Classification", Wiley, 2001.
- 7. J.W. Woods, "Multidimensional Signal, Image, Video Processing and Coding", 2nd Edition, Academic Press, 2012.

VL8251

DATA CONVERTERS

OBJECTIVES:

Analog to Digital (AD) and Digital to Analog (DA) converters constitute a very important building block in all electronics systems. It is these blocks which provide the crucial interface between the primarily analog real world signals and the predominantly digital electronic systems.

These are critical blocks which are utilized in all major industrial sectors including computers, wireless communication, audio and video systems, biomedical systems, aerospace and automotive systems and so on. There are a few established circuit architectures and principles for design of AD and DA converters.

The performance limits of both these blocks have been continuously and rapidly improved upon over the last thirty years and this trend is expected to continue at the same pace in the foreseeable future too.

The present course will explain the basic operational and design principles of the most important CMOS AD and DA converter architectures.

Atterted

LTPC 3 0 0 3



9+6

9+6

9+6

9+6

13

OUTCOMES:

The student who undergoes this course will be able to carry out the design calculations for developing the various blocks associated with a typical CMOS AD or DA converter, select an appropriate configuration as per the required specifications on overall converter, and eventually arrive at the dimensions and bias conditions of all the MOS transistors involved in the design.

UNIT I INTRODUCTION AND CHARACTERISTICS OF AD/DA CONVERTER **CHARACTERISTICS**

Evolution, types and applications of AD/DA characteristics, issues in sampling, quantization and reconstruction, oversampling and antialiasing filters.

UNIT II SWITCH CAPACITOR CIRCUITS AND COMPARATORS

Switched-capacitor amplifiers, switched capacitor integrator, switched capacitor common mode feedback. Single stage amplifier as comparator, cascaded amplifier stages as comparator, latched comparators. offset cancellation, Op Amp offset cancellation, Calibration techniques

UNIT III NYQUIST RATE D/A CONVERTERS

Current Steering DACs, capacitive DACs, Binary weighted versus thermometer DACs, issues in element matching, clock feed through, zero order hold circuits. DNL, INL and other current performance metrics of ADCs and DACs

UNIT IV PIPELINE AND OTHER ADCs

Performance metrics, Flash architecture, Pipelined Architecture, Successive approximation architecture, Time interleaved architecture.

UNIT V SIGMA DELTA CONVERTERS

STF, NTF, first order and second order sigma delta modulator characteristics. Estimating the maximum stable amplitude, CTDSMs, Opamp nonlinearities, **TOTAL: 45 PERIODS**

REFERENCES:

- 1. Behzad Razavi, "Principles of data conversion system design", IEEE press, 1995.
- 2. M. Pelgrom, Analog-to-Digital Conversion, Springer, 2010.
- 3. Rudy van de Plassche, "CMOS Integrated Analog-to-Digital and Digital-to-Analog Converters" Kluwer Acedamic Publishers, Boston, 2003.
- 4. R. Schreier, G. Temes, Understanding Delta-Sigma DataConverters, Wiley-IEEE Press, 2004
- 5. J. G. Proakis, D. G. Manolakis, Digital Signal Processing, Prentice Hall, 1995
- EE658 6. VLSI Data Conversion Circuits recorded lectures available at http://www.ee.iitm.ac.in/~nagendra/videolecture

VLSI DESIGN LABORATORY II

VL8211

OBJECTIVES:

The focus of this course the CAD based VLSI design flow. The entire VLSI design industry makes use of this design flow in some for or the other. Proficiency and familiarity with the various stages of this design flow is a prerequeiste for any student who wishes to be apart of either the idnustry or the research in VLSI. Over one full semester, exposure to various stages of a typical 'state of the art' CAD VLSI tool be provided by various experiments designed to bring out the key apsects of each important module in the CAD tool including the synthesis, place and route.layout, LVS, simulation, and power and clock routing modules.

ТРС 0 0 4

2

Centre For Academic Course Anna University, Chennal-800 025

9

9

9

9

The student would have hands on experience in the carrying out a complete VLSI based experiments using / CADENCE / TANNER /Mentor/Synopsis

ASIC RTL realization of an available open source MCU

To synthesize and understand the Boolean optimization in synthesis.

- i. Static Timing analyses procedures and constraints. Critical path considerations.
- ii. Scan chain insertion, Floor Planning, Routing and Placement procedures.
- iii. Power Planning, Layout generation, LVS and Back annotation, Total power estimate. Analog Circuit simulation
- iv. Simulation of logic gates, current mirrors, Current Sources, Differential Amplifier in Spice.
- v. Layout generation, LVS, Back annotation

TOTAL: 60 PERIODS

VL8001

ADVANCED MOSFET MODELING

L T P C 3 0 0 3

OBJECTIVE:

The present and future generation VLSI systems are all expected to be built using MOSFETs. Over the years, the VLSI industry has systematically adapted to the use of only MOSFET for all purposes. This is because of its potential from manufacturability point of view. Over the years, advances in physics has given rise many new concepts including carbon nano tubes, organic electronics, single electron and molecular transistors and so on. Even in most of these and other emerging nanotechnology based systems, the MOSFET or devices with MOSFET like characteristics continue to play a very important role. The present course will introduce and cover in detail all the important techniques used for MOSFET device modeling. This course can be considered as an extension or advanced version of the course on 'SOLID STATE DEVICE MODELING AND SIMULATION'

OUTCOME:

The student who completes this course will be able to utilize the various MOSFET device models available the various CAD tools, contribute to the development and study of newer models for both existing and emerging newer versions of MOSFET devices.

UNIT I BASIC DEVICE PHYSICS

Intrinsic and extrinsic semiconductors, direct and indirect semiconductors. Electrons and holes in silicon - energy bands, electron and hole densities in equilibrium, Fermi-Dirac statistics, carrier concentration, ionization of impurities. Carrier transport in silicon – drift current, diffusion current. p-n junctions - built-in potential, electric field, current-voltage characteristics.

UNITII MOSFET DEVICES

MOS capacitors - surface potential, accumulation, depletion, inversion, electrostatic potential and charge distribution, threshold voltage, polysilicon work function, interface states and oxide traps. Long-channel MOSFETs – threshold voltage, substrate bias and temperature dependence of threshold voltage, drain-current model, sub-threshold characteristics, channel mobility, capacitances.

UNITIII NANO-SCALED CLASSICAL MOSFETs

Scaling of MOSFETs – constant-voltage scaling, constant-field scaling. Short-channel MOSFETs – short-channel effects, velocity saturation, channel length modulation, source-drain series resistance, DIBL, GIDL. Variability in MOSFETs. Reliability of MOSFETs - high-field effects, hot carrier degradation, negative-bias temperature instability, MOSFET breakdown, high-k dielectrics.

re For Academic Courses Anna University, Chennal-800 025

9

9

UNITIV NON-CLASSICAL MOSFETs

Need for non-classical MOSFETs, Silicon-On-Insulator MOSFETs- Current-voltage equations, fullydepleted SOI MOSFETs, partially-depleted SOI MOSFETs, Heterostructure MOSFETs - strainedchannel MOSFETs, Power MOSFETs - SiC MOSFETs, Silicon Nanowires, Carbon Nanotubes.

UNITV COMPACT MODELS FOR CIRCUIT SIMULATORS

Introduction to compact models, SPICE Level - 1, 2 and 3 MOS models, BSIM model, EKV model, PSP model, Noise modeling, High-frequency models, Parameter extraction of MOSFETs. TOTAL: 45 PERIODS

REFERENCES:

- 1. Y. Taur and T. H. Ning, "Fundamentals of Modern VLSI Devices", Cambridge University
- 2. Press, Cambridge, United Kingdom.
- 3. B. G. Streetman and S. Banarjee, "Solid State Electronic Devices", Prentice-Hall of India Pvt. Ltd, New Delhi, India.
- 4. N. DasGupta and A. DasGupta, "Semiconductor Devices Modeling and Technology", Prentice-Hall of India Pvt. Ltd, New Delhi, India.
- 5. B. Bhattacharyya, "Compact MOSFET Models for VLSI Design", John Wiley & Sons Inc., 2009.
- 6. K. Maiti, N. B. Chakrabarti, S. K. Ray, "Strained silicon heterostructures: materials and devices", The Institution of Electrical Engineers, London, United Kingdom.

VL8002 DESIGN OF ANALOG FILTERS AND SIGNAL CONDITIONING CIRCUITS L T P C 3 0 0 3

OBJECTIVE :

This course deals with CMOS circuit design of various Analog Filter architectures. The required signal conditioning techniques in a Mixed signal IC environment are also dealt in this course.

OUTCOME :

The student will will underastand the operational and design principles the all the important active analog filter configurations. The student also will gai gain working knowledge of signal conditioning techniques and the necessary guide lines in a Mixed signal IC environment.

UNIT I FILTER TOPOLOGIES

The Bilinear Transfer Function - Active RC Implementation, Transconductor-C Implementation, Switched Capacitor Implementation, Biquadratic Transfer Function, Active RC implementation, Switched capacitor implementation, High Q, Q peaking and instability, Transconductor-C Implementation, The Digital Biquad.

UNIT II INTEGRATOR REALIZATION

Lowpass Filters, Active RC Integrators – Effect of finite Op-Amp Gain Bandwidth Product, Active-RC SNR, gm-C Integrators, Discrete Time Integrators.

UNIT III SWITCHED CAPACITOR FILTER REALIZATION

Switched capacitor Technique, Biquadratic SC Filters, SC N-path filters, Finite gain and bandwidth effects, Layout consideration, Noise in SC Filters.

UNIT IV SIGNAL CONDITIONING TECHNIQUES

Interference types and reduction, Signal circuit grounding, Shield grounding, Signal conditioners for capacitive sensors, Noise and Drift in Resistors, Layout Techniques.

15

DIRECTOR Centre For Academic Courses Anna University, Chennal-800 025

9

9

9

9

9 hth

16

SIGNAL CONDITIONING CIRCUITS

Isolation Amplifiers, Chopper and Low Drift Amplifiers, Electrometer and Transimpedance Amplifiers, Charge Amplifiers. Noise in Amplifiers TOTAL: 45 PERIODS

REFERENCES:

UNIT V

- 1. Schauman, Xiao and Van Valkenburg, "Design of Analog Filters", Oxford University Press, 2009.
- 2. Ramson Pallas-Areny, John G. Webster "Sensors and Signal Conditioning", A wiley Interscience Publication, John Wiley & Sons INC, 2001.
- 3. R.Jacob Baker, "CMOS Mixed-Signal Circuit Design", John Wiley & Sons, 2008.

AP8071 ADVANCED MICROPROCESSORS AND MICROCONTROLLERS LTPC

OBJECTIVES:

- To expose the students to the fundamentals of microprocessor architecture.
- To introduce the advanced features in microprocessors and microcontrollers.
- To enable the students to understand various microcontroller architectures.

UNIT I MICROPROCESSOR ARCHITECTURE

Instruction Set - Data formats - Addressing modes - Memory hierarchy - register file - Cache - Virtual memory and paging - Segmentation- pipelining -the instruction pipeline - pipeline hazards instruction level parallelism - reduced instruction set -Computer principles - RISC versus CISC.

UNIT II **HIGH PERFORMANCE CISC ARCHITECTURE – PENTIUM**

CPU Architecture- Bus Operations - Pipelining - Brach predication - floating point unit- Operating Modes -Paging - Multitasking - Exception and Interrupts - Instruction set - addressing modes -Programming the Pentium processor.

HIGH PERFORMANCE RISC ARCHITECTURE – ARM UNIT III

Organization of CPU – Bus architecture – Memory management unit - ARM instruction set- Thumb Instruction set- addressing modes - Programming the ARM processor.

UNIT IV MOTOROLA 68HC11 MICROCONTROLLERS

Instruction set addressing modes - operating modes- Interrupt system- RTC-Serial Communication Interface - A/D Converter PWM and UART.

PIC MICROCONTROLLER UNIT V

CPU Architecture - Instruction set - interrupts- Timers- I²C Interfacing -UART- A/D Converter -PWM and introduction to C-Compilers.

REFERENCES:

- 1. Daniel Tabak, "Advanced Microprocessors" McGraw Hill.Inc., 1995
- 2. James L. Antonakos , "The Pentium Microprocessor "Pearson Education , 1997.
- 3. Steve Furber, "ARM System -On -Chip architecture "Addision Wesley, 2000.
- 4. Gene .H.Miller ." Micro Computer Engineering ," Pearson Education , 2003.
- 5. John .B.Peatman, " Design with PIC Microcontroller, Prentice hall, 1997.
- 6. James L.Antonakos," An Introduction to the Intel family of Microprocessors " Pearson Education 1999.
- 7. Barry.B.Breg," The Intel Microprocessors Architecture, Programming and Interfacing ", PHI,2002.
- 8. Valvano "Embedded Microcomputer Systems" Thomson Asia PVT LTD first reprint 2001. A 11 2001 Readings: Web links www.ocw.nit.edu www.arm.com

9

For Academic Cou Anna University, Chennal-600 025

TOTAL: 45 PERIODS

3003

9

9

9

• The student will be able to work with suitable microprocessor / microcontroller for a specific real world application.

ARTIFICIAL INTELLIGENCE AND OPTIMIZATION TECHNIQUES AP8072 LTPC

OBJECTIVES:

- To introduce the techniques of computational methods inspired by nature, such as neural networks, genetic algorithms and other evolutionary computation systems, ant swarm optimization, artificial immune systems, cellular automata, and multi-agent systems.
- To present main rules underlying in these techniques.
- To present selected case-studies. •
- To adopt these techniques in solving problems in the real world.

UNIT I **NEURAL NETWORKS**

Neural Networks: Back Propagation Network, generalized delta rule, Radial Basis Function Network, interpolation and approximation RBFNS, comparison between RBFN and BPN, Support Vector Machines : Optimal hyperplane for linearly separable patterns, optimal hyperplane for non-linearly separable patterns, Inverse Modeling.

FUZZY LOGIC SYSTEMS UNIT II

Fuzzy Logic System: Basic of fuzzy logic theory, crisp and fuzzy sets, Basic set operation like union, interaction, complement, T-norm, T-conorm, composition of fuzzy relations, fuzzy if-then rules fuzzy reasoning, Neuro-Fuzzy Modeling: Adaptive Neuro-Fuzzy Inference System (ANFIS), ANFIS architecture, Hybrid Learning Algorithm.

UNIT III **EVOLUTIONARY COMPUTATION AND GENETIC** ALGORITHMS

Evolutionary Computation (EC) – Features of EC – Classification of EC – Advantages – Applications. Genetic Algorithms: Introduction - Biological Background - Operators in GA-GA Algorithm -Classification of GA – Applications

UNIT IV ANT COLONY OPTIMIZATION

Ant Colony Optimization: Introduction - From real to artificial ants- Theoretical considerations -Convergence proofs - ACO Algorithm - ACO and model based search - Application principles of ACO.

UNIT V PARTICLE SWARM OPTIMIZATION

Particle Swarm Optimization: Introduction – Principles of bird flocking and fish schooling – Evolution of PSO – Operating principles – PSO Algorithm – Neighborhood Topologies – Convergence criteria – Applications of PSO, Honey Bee Social Foraging Algorithms, Bacterial Foraging Optimization Algorithm.

REFERENCES:

- 1. Christopher M. Bishop, "Neural Networks for Pattern Recognition", Oxford University Press
- 2. Nello Cristianini, John Shawe-Taylor, "An Introduction to Support Vector Machines and Other Kernel-based Learning Methods", Cambridge University Press.
- 3. Jyh-Shing Roger Jang, Chuen-Tsai Sun, Eiji Mizutani," Neuro-fuzzy and soft computing: a computational approach to learning and machine intelligence", Prentice Hall of India, New Delhi. H.-J. Zimmermann, "Fuzzy Set Theory and its Applications", Springer.
- 4. David E. Goldberg, "Genetic Algorithms in search, Optimization & Machine Learning", Pearson Education. es

e For Academic Cour Anna University, Chennal-800 025

9

TOTAL: 45 PERIODS

9

3 0 0 3

9

9

- 5. Kenneth A DeJong, "Evolutionary Computation A Unified Approach", Prentice Hall of India, New Delhi.
- 6. Marco Dorigo and Thomas Stutzle, "Ant Colony optimization", Prentice Hall of India, New Delhi.
- 7. N P Padhy, Artificial Intelligence and Intelligent Systems, Oxford University Press, 2005
- 8. Engelbrecht, A.P. Fundamentals of Computational Swarm Intelligence, Wiley.

- An understanding of the fundamental Computational Intelligence models
- Understanding the concepts of neural networks, genetic algorithms, fuzzy neural networks, and ant colony optimization algorithms
- Application of computational Intelligence techniques to classification, pattern recognition, prediction, rule extraction, and optimization problems.

AP8073

DESIGN AND ANALYSIS OF ALGORITHMS

OBJECTIVES:

- Discusses the algorithmic complexity parameters and the basic algorithmic design techniques.
- To discuss the graph algorithms, algorithms for NP Completeness Approximation Algorithms and NP Hard Problems.

UNIT I INTRODUCTION

Polynomial and Exponential algorithms, big "oh" and small "oh" notation, exact algorithms and heuristics, direct / indirect / deterministic algorithms, static and dynamic complexity, stepwise refinement.

UNIT II DESIGN TECHNIQUES

Subgoals method, working backwards, work tracking, branch and bound algorithms for traveling salesman problem and knapsack problem, hill climbing techniques, divide and conquer method, dynamic programming, greedy methods.

UNIT III SEARCHING AND SORTING

Sequential search, binary search, block search, Fibonacci search, bubble sort, bucket sorting, quick sort, heap sort, average case and worst case behavior

UNIT IV GRAPH ALGORITHMS

Minimum spanning, tree, shortest path algorithms, R-connected graphs, Even's and Kleitman's algorithms,max-flow min cut theorem, Steiglitz's link deficit algorithm.

UNIT V SELECTED TOPICS

NP Completeness Approximation Algorithms, NP Hard Problems, Strasseu's Matrix Multiplication Algorithms, Magic Squares, Introduction To Parallel Algorithms and Genetic Algorithms, Monte-Carlo Methods, Amortised Analysis.

REFERENCES:

- 1. Sara Baase, "Computer Algorithms : Introduction to Design and Analysis", Addison Wesley, 1988.
- 2. T.H.Cormen, C.E.Leiserson and R.L.Rivest, "Introduction to Algorithms", Mc Graw Hill, 1994.
- 3. E.Horowitz and S.Sahni, "Fundamentals of Computer Algorithms", Galgotia Publications, 1988.
- 4. D.E.Goldberg, "Genetic Algorithms : Search Optimization and Machine Learning", Addison Wesley, 1989.

OUTCOMES:

- Will be able to apply the suitable algorithm according to the given optimization problem.
- Ability to modify the algorithms to refine the complexity parameters.

TOTAL: 45 PERIODS

L T P C 3 0 0 3

9

9

9

9

AP8076

HARDWARE SOFTWARE CO-DESIGN

OBJECTIVES:

- The students will learn various design steps starting from system specifications to hardware/software implementation and will experience process optimization while considering various design decisions.
- Students will gain design experience with project/case studies using contemporary high-level methods and tools.

UNIT I SYSTEM SPECIFICATION AND MODELLING

Embedded Systems, Hardware/Software Co-Design, Co-Design for System Specification and Modelling, Co-Design for Heterogeneous Implementation - Processor Synthesis, Single-Processor Architectures with one ASIC, Single-Processor Architectures with many ASICs, Multi-Processor Architectures, Comparison of Co-Design Approaches, Models of Computation, Requirements for Embedded System Specification .

UNIT II HARDWARE/SOFTWARE PARTITIONING

The Hardware/Software Partitioning Problem, Hardware-Software Cost Estimation, Generation of the Partitioning Graph, Formulation of the HW/SW Partitioning Problem, Optimization, HW/SW Partitioning based on Heuristic Scheduling, HW/SW Partitioning based on Genetic Algorithms .

UNIT III HARDWARE/SOFTWARE CO-SYNTHESIS

The Co-Synthesis Problem, State-Transition Graph, Refinement and Controller Generation, **Distributed System Co-Synthesis**

UNIT IV PROTOTYPING AND EMULATION

Introduction, Prototyping and Emulation Techniques, Prototyping and Emulation Environments, Future Developments in Emulation and Prototyping ,Target Architecture- Architecture Specialization Techniques ,System Communication Infrastructure, Target Architectures and Application System Classes, Architectures for Control-Dominated Systems, Architectures for Data-Dominated Systems, Mixed Systems and Less Specialized Systems

UNIT V **DESIGN SPECIFICATION AND VERIFICATION**

Coordinating Concurrent Computations. Interfacing Components. Verification. Concurrency. Languages for System-Level Specification and Design System-Level Specification ,Design Representation for System Level Synthesis, System Level Specification Languages, Heterogeneous Specification and Multi-Language Co-simulation

REFERENCES:

- 1. Ralf Niemann, "Hardware/Software Co-Design for Data Flow Dominated Embedded Systems", Kluwer Academic Pub, 1998.
- 2. Jorgen Staunstrup, Wayne Wolf, "Hardware/Software Co-Design: Principles and Practice", Kluwer Academic Pub.1997.
- 3. Giovanni De Micheli, Rolf Ernst Morgon," Reading in Hardware/Software Co-Design "Kaufmann Publishers,2001.

OUTCOMES:

On completion of the course, a student should be able:

- To understand and to apply design methodologies
- To appreciate the fundamental building blocks of the using hardware and software co-design and related implementation and testing environments and techniques and their interrelationships Attented

19

- To be familiar with modern hardware/software tools for building prototypes
- To demonstrate practical competence in these areas.

9

9

9

TOTAL: 45 PERIODS

LTPC 3 0 0 3

AP8078

INTRODUCTION TO MEMS SYSTEM DESIGN

OBJECTIVES:

- To give them hands on experience for the fabrication processes using micro-fabrication tools in the cleanroom.
- Briefly review on various application fields of the microsensors, MEMS, and smart devices. The materials and the processes required to make different kinds of the microdevices.
- The standard microelectronics technology to produce ultra large-scale integrated circuits and package them will also be reviewed. The new techniques that have been developed to make microsensors and microactuators, such as bulk and surface silicon micromachining will be followed.
- The fabrication process will include metal thin film e-beam evaporation, dielectric thin film growing using oxidation tube furnace, electrochemical deposition, and various kinds of chemical processes.

UNIT I INTRODUCTION TO MEMS

MEMS and Microsystems, Miniaturization, Typical products, Micro sensors, Micro actuation, MEMS with micro actuators, Microaccelorometers and Micro fluidics, MEMS materials, Micro fabrication

UNIT II MECHANICS FOR MEMS DESIGN

Elasticity, Stress, strain and material properties, Bending of thin plates, Spring configurations, torsional deflection, Mechanical vibration, Resonance, Thermo mechanics – actuators, force and response time, Fracture and thin film mechanics.

UNIT III ELECTRO STATIC DESIGN

Electrostatics: basic theory, electro static instability. Surface tension, gap and finger pull up, Electro static actuators, Comb generators, gap closers, rotary motors, inch worms, Electromagnetic actuators. bistable actuators.

UNIT IV CIRCUIT AND SYSTEM ISSUES

Electronic Interfaces, Feed back systems, Noise , Circuit and system issues, Case studies – Capacitive accelerometer, Peizo electric pressure sensor, Modelling of MEMS systems, CAD for MEMS.

UNIT V INTRODUCTION TO OPTICAL AND RF MEMS

Optical MEMS, - System design basics – Gaussian optics, matrix operations, resolution. Case studies, MEMS scanners and retinal scanning display, Digital Micro mirror devices. RF Memes – design basics, case study – Capacitive RF MEMS switch, performance issues.

TOTAL : 45 PERIODS

TEXT BOOK:

1. Stephen Santuria," Microsystems Design", Kluwer publishers, 2000.

REFERENCES:

- 1. Nadim Maluf," An introduction to Micro electro mechanical system design", Artech House, 2000
- 2. Mohamed Gad-el-Hak, editor," The MEMS Handbook", CRC press Baco Raton, 2000.
- 3. Tai Ran Hsu," MEMS & Micro systems Design and Manufacture" Tata McGraw Hill, New Delhi, 2002.

Attested

Centre For Academic Courses Anna University, Chennal-800 025

9

9

9

9

On completion of the module students should:

- Be able to extend the principles of microfabrication to the development of micromechanical devices and the design of microsystems
- Understand the principles of energy transduction, sensing and actuation on a microscopic scale.
- Appreciate the effects of scaling, and the similarities and differences between micromechanical assemblies and macroscopic machines.
- Be able to analyse and model the behaviour of microelectromechanical devices and systems

AP8079

NONLINEAR SIGNAL PROCESSING

L T PC 3 0 0 3

OBJECTIVES:

- To introduce nonlinear filtering concepts, algorithms and architectures
- To apply these algorithms in Image processing

UNIT I INTRODUCTION TO NONLINEAR FILTERS AND STATISTICAL PRELIMINARIES

Nonlinear filters – measure of robustness – M estimators – L estimators – R estimators – order statistics – median filter and their characteristics – impulsive noise filtering by median filters – Recursive and weighted median filters – stock filters.

UNIT II NON LINEAR DIGITAL SIGNAL PROCESSING BASED ON ORDER STATISTICS

Time ordered nonlinear filters – rank ordered nonlinear filters – max/median filtering – median hybrid filters – characteristics of ranked order filters – L filters – M filters – R filters – comparison.

UNIT III ADAPTIVE NONLINEAR AND POLYNOMIAL FILTERS

Definition of polynomial filters – Wiener filters – robust estimation of scale – Adaptive filter based on local statistics – Decision directed filters – Adaptive L filters – Comparison of adaptive nonlinear filters – Neural networks for nonlinear filter

UNIT IV ALGORITHMS AND ARCHITECTURES

Sorting and selection algorithm – running median algorithm – fast structures for median and order statistics filtering – systolic array implementation – Wavefront array implementation – quadratic digital filters implementation

UNIT V APPLICATIONS OF NONLINEAR FILTERS

Power spectrum analysis – Morphological image processing – nonlinear edge detection impulse noise rejection in image and bio signals – two component image filtering – speech processing

TOTAL: 45 PERIODS

REFERENCES:

- 1. Loannis Pitas, Anastarios, N.Venetsanopoulos, Nonlinear Digital filters Principles and applications, Kluwer Academic Publishers, 1990
- 2. Jaakko T.Astola, Jaakko Astola Kuosmanen, Fundamentals of Nonlinear Digital filtering, CRC Press LLC, 1997
- 3. Wing Kuen Ling, Nonlinear Digital filters: Analysis and Applications, Elsevier Science & Tech. 2007
- 4. GonzaloR. Arce, Nonlinear Signal Processing A statistical approach , Wiley Publishers, 2005

10

10

7

8

- Know and understand the optimal solution to the filtering problem
- Ability to solve linear and nonlinear filtering problem as applied to signal and image processing

AP8080

RF SYSTEM DESIGN

L T P C 3 0 0 3

OBJECTIVES:

The CMOS RF Front End (RFE) is a very crucial building block and in all of wireless and many high frequency wire-line systems. The RFE has few important building blocks within ii including the Low Noise Amplifiers, Phase Locked Loop Synthesizers, Mixers, Power Amplifiers, and impedance matching circuits. The present course will introduce the principles of operation and design principles associated with these important blocks. The course will also provide and highlight the appropriate digital communication related design objectives and constraints associated with the RFEs

OUTCOME:

The student after completing this course must be able to translate the top level wireless communications system specifications into block level specifications of the RFE. The student should the be also able to carry out transistor level design of the entire RFE.

UNIT I CMOS PHYSICS, TRANSCEIVER SPECIFICATIONS AND ARCHITECTURES

Introduction to MOSFET Physics, Noise: Thermal, shot, flicker, popcorn noise, Two port Noise theory, Noise Figure, THD, IP2, IP3, Sensitivity, SFDR, Phase noise - Specification distribution over a communication link, Homodyne Receiver, Heterodyne Receiver, Image reject, Low IF Receiver Architectures Direct upconversion Transmitter, Two step upconversion Transmitter

UNIT II IMPEDANCE MATCHING AND AMPLIFIERS

S-parameters with Smith chart, Passive IC components, Impedance matching networks, Common Gate, Common Source Amplifiers, OC Time constants in bandwidth estimation and enhancement, High frequency amplifier design, Power match and Noise match, Single ended and Differential LNAs, Terminated with Resistors and Source Degeneration LNAs.

UNIT III FEEDBACK SYSTEMS AND POWER AMPLIFIERS

Stability of feedback systems: Gain and phase margin, Root-locus techniques, Time and Frequency domain considerations, Compensation, General model – Class A, AB, B, C, D, E and F amplifiers, Power amplifier Linearisation Techniques, Efficiency boosting techniques, ACPR metric, Design considerations

UNIT IV MIXERS AND OSCILLATORS

Mixer characteristics, Non-linear based mixers, Quadratic mixers, Multiplier based mixers, Single balanced and double balanced mixers, subsampling mixers, Oscillators describing Functions, Colpitts oscillators Resonators, Tuned Oscillators, Negative resistance oscillators, Phase noise.

UNIT V PLL AND FREQUENCY SYNTHESIZERS

Linearised Model, Noise properties, Phase detectors, Loop filters and Charge pumps, Integer-N frequency synthesizers, Direct Digital Frequency synthesizers,

TOTAL : 45 PERIODS

For Academic Cou Anna University, Chennai-600 825

9

9

9

9

TEXT BOOKS:

- 1. T.Lee, "Design of CMOS RF Integrated Circuits", Cambridge, 2004.
- B.Razavi, "RF Microelectronics", Pearson Education, 1997. 2.
- Jan Crols, Michiel Steyaert, "CMOS Wireless Transceiver Design", Kluwer Academic Publishers, 3. 1997.
- B.Razavi, "Design of Analog CMOS Integrated Circuits", McGraw Hill, 2001 4.
- 5. Recorded lectures and notes available at . http://www.ee.iitm.ac.in/~ani/ee6240/

AP8081 SELECTED TOPICS IN ASIC DESIGN LTPC 3003

OBJECTIVE:

The course focuses on the semi custom IC Design and introduces the principles of design logic cells, I/O cells and interconnect architecture, with equal importance given to FPGA and ASIC styles. The entire FPGA and ASIC design flow is dealt with from the circuit and layout design point of view.

INTRODUCTION TO ASICS, CMOS LOGIC AND ASIC LIBRARY DESIGN UNIT I

Types of ASICs - Design flow - CMOS transistors - Combinational Logic Cell - Sequential logic cell -Data path logic cell - Transistors as Resistors - Transistor Parasitic Capacitance- Logical effort.

PROGRAMMABLE ASICS, PROGRAMMABLE ASIC LOGIC CELLS AND UNIT II **PROGRAMMABLE ASIC I/O CELLS**

Anti fuse - static RAM - EPROM and EEPROM technology - Actel ACT - Xilinx LCA - Altera FLEX -Altera MAX DC & AC inputs and outputs - Clock & Power inputs - Xilinx I/O blocks.

UNIT III PROGRAMMABLE ASIC ARCHITECUTRE

Architecture and configuration of Spartan / Cyclone and Virtex / Stratix FPGAs - Micro-Blaze / Nios based embedded systems - Signal probing techniques.

LOGIC SYNTHESIS, PLACEMENT AND ROUTING UNIT IV

Logic synthesis - ASIC floor planning- placement and routing - power and clocking strategies.

UNIT V HIGH PERFORMANCE ALGORITHMS FOR ASICS/ SOCS. SOC CASE STUDIES 9

DAA and computation of FFT and DCT. High performance filters using delta-sigma modulators. Case Studies: Digital camera, SDRAM, High speed data standards.

TOTAL: 45 PERIODS

- **REFERENCES:** 1. M.J.S.Smith, " Application - Specific Integrated Circuits", Pearson, 2003
- 2. Steve Kilts, "Advanced FPGA Design," Wiley Inter-Science.
- 3. Roger Woods, John McAllister, Dr. Ying Yi, Gave Lightbod, "FPGA-based Implementation of Signal Processing Systems", Wiley, 2008
- 4. Mohammed Ismail and Terri Fiez, "Analog VLSI Signal and Information Processing ", Mc Graw Hill. 1994.
- 5. Douglas J. Smith, HDL Chip Design, Madison, AL, USA: Doone Publications, 1996.
- 6. Jose E. France, Yannis Tsividis, "Design of Analog Digital VLSI Circuits for Telecommunication and Signal Processing", Prentice Hall, 1994.

Attested

Centre For Academic Courses Anna University, Chennal-800 025

9

9

9

After completing this course, the student would have gained knowledge in the circuit design aspects at the next transistor and block level abstractions of FPGA and ASIC design. In combination with the course on CAD for VLSI, the student would have gained sufficient theoretical knowledge for carrying out FPGA and ASIC designs.

AP8082 SELECTED TOPICS IN IC DESIGN

OBJECTIVE:

This course deals with the supply circuit modules which are crucial modules in an IC design. Clock generation circuits play a major role in High Speed Broad Band Communication circuits, High Speed I/O's, Memory modules and Data Conversion Circuits. This course focuses on the design aspect of Clock Generation circuits and

their design constraints.

UNIT I VOLTAGE AND CURRENT REFERENCES

Current Mirrors, Self Biased Current Reference, startup circuits, VBE based Current Reference, VT Based Current Reference, Band Gap Reference, Supply Independent Biasing, Temperature Independent Biasing, PTAT Current Generation, Constant Gm Biasing

UNIT II LOW DROP OUT REGULATORS

Analog Building Blocks, Negative Feedback, AC Design, Noise and Noise Reduction Techniques, Stability, LDO Efficiency, LDO Current Source, LDO Current Source Using Opamp.

UNIT III OSCILLATOR FUNDAMENTALS

General considerations, Ring oscillators, LC oscillators, Colpitts Oscillator, Jitter and Phase noise in Ring Oscillators, Impulse Sensitivity Function for Ring Oscillators, Phase Noise in Differential LC Oscillators.

UNIT IV PHASE LOCK LOOPS

PLL Fundamental, PLL stability, Noise Performance, Charge-Pump PLL Topology, CPPLL Building blocks, Jitter and Phase Noise performance.

UNIT V CLOCK AND DATA RECOVERY

CDR Architectures, Tias and Limiters, CMOS Interface, Linear Half Rate CMOS CDR Circuits, Wide capture Range CDR Circuits.

REFERENCES:

- 1. Gabriel.A. Rincon-Mora, "Voltage references from diode to precision higher order bandgap circuits", John wiley & Sons, Inc 2002.
- 2. Floyd M. Gardner ,"Phase Lock Techniques" John wiley & Sons, Inc 2005.
- High Speed Clock and Data Recovery, High-performance Amplifiers Power Management " springer, 2008. Behzad Razavi, " Design of Integrated circuits for Optical Communications", Mc Graw Hill, 2003.

OUTCOME:

This course provides the essential know how to a designer to construct Supply reference circuits and Clock Generation Circuits for given design specifications and aids the designer to understand the design specifications related to Supply and Clock Generation Circuits.

Centre For Academic Cour Anna University, Chennal-800 025

TOTAL: 45 PERIODS

9

9

9

9

9

L T P C 3 0 0 3 AP8083

SIGNAL INTEGRITY FOR HIGH SPEED DESIGN

9

9

9

9

9

OBJECTIVES:

- To identify sources affecting the speed of digital circuits.
- To introduce methods to improve the signal transmission characteristics

UNIT I SIGNAL PROPAGATION ON TRANSMISSION LINES

Transmission line equations, wave solution, wave vs. circuits, initial wave, delay time, Characteristic impedance, wave propagation, reflection, and bounce diagrams Reactive terminations – L, C, static field maps of micro strip and strip line cross-sections, per unit length parameters, PCB layer stackups and layer/Cu thicknesses, cross-sectional analysis tools, Zo and Td equations for microstrip and stripline Reflection and terminations for logic gates, fan-out, logic switching, input impedance into a transmission-line section, reflection coefficient, skin-effect, dispersion

UNIT II MULTI-CONDUCTOR TRANSMISSION LINES AND CROSS-TALK

Multi-conductor transmission-lines, coupling physics, per unit length parameters ,Near and far-end cross-talk, minimizing cross-talk (stripline and microstrip) Differential signalling, termination, balanced circuits ,S-parameters, Lossy and Lossles models

UNIT III NON-IDEAL EFFECTS

Non-ideal signal return paths – gaps, BGA fields, via transitions , Parasitic inductance and capacitance , Transmission line losses – Rs, tan δ , routing parasitic,Common-mode current, differential-mode current , Connectors

UNIT IV POWER CONSIDERATIONS AND SYSTEM DESIGN

SSN/SSO, DC power bus design, layer stack up, SMT decoupling ,, Logic families, power consumption, and system power delivery, Logic families and speed Package types and parasitic ,SPICE, IBIS models ,Bit streams, PRBS and filtering functions of link-path components , Eye diagrams , jitter , inter-symbol interference Bit-error rate ,Timing analysis

UNIT V CLOCK DISTRIBUTION AND CLOCK OSCILLATORS

Timing margin, Clock slew, low impedance drivers, terminations, Delay Adjustments, canceling parasitic capacitance, Clock jitter.

TOTAL : 45 PERIODS

REFERENCES:

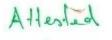
- 1. H. W. Johnson and M. Graham, High-Speed Digital Design: A Handbook of Black Magic, Prentice Hall, 1993.
- 2. Douglas Brooks, Signal Integrity Issues and Printed Circuit Board Design, Prentice Hall PTR, 2003.
- 3. S. Hall, G. Hall, and J. McCall, High-Speed Digital System Design: A Handboo of Interconnect Theory and Design Practices, Wiley-Interscience, 2000.
- 4. Eric Bogatin, Signal Integrity Simplified, Prentice Hall PTR, 2003.

TOOLS REQUIRED

- 1. SPICE, source http://www-cad.eecs.berkeley.edu/Software/software.html
- 2. HSPICE from synopsis, www.synopsys.com/products/ mixedsignal/hspice/hspice.html
- 3. SPECCTRAQUEST from Cadence, <u>http://www.specctraquest.com</u>

OUTCOMES:

- Ability to identify sources affecting the speed of digital circuits.
- Able to improve the signal transmission characteristics.



Centre For Academic Courses Anna University, Chennal-800 025

AP8084

L T P C 3 0 0 3

OBJECTIVES:

- To enable the student to understand the role of sensors and the networking of sensed data for different applications.
- To expose the students to the sensor node essentials and the architectural details, the medium access and routing issues and the energy constrained operational scenario.
- To enable the student to understand the challenges in synchronization and localization of sensor nodes, topology management for effective and sustained communication, data management and security aspects.

UNIT I OVERVIEW OF WIRELESS SENSOR NETWORKS

Challenges for Wireless Sensor Networks-Characteristics requirements-required mechanisms, Difference between mobile ad-hoc and sensor networks, Applications of sensor networks- case study, Enabling Technologies for Wireless Sensor Networks.

UNIT II ARCHITECTURES

Single-Node Architecture - Hardware Components, Energy Consumption of Sensor Nodes, Operating Systems and Execution Environments, Network Architecture - Sensor Network Scenarios, Optimization Goals and Figures of Merit, Gateway Concepts. Physical Layer and Transceiver Design Considerations

UNIT III MAC AND ROUTING

MAC Protocols for Wireless Sensor Networks, IEEE 802.15.4, Zigbee, Low Duty Cycle Protocols And Wakeup Concepts - S-MAC, The Mediation Device Protocol, Wakeup Radio Concepts, Address and Name Management, Assignment of MAC Addresses, Routing Protocols- Energy-Efficient Routing, Geographic Routing.

UNIT IV INFRASTRUCTURE ESTABLISHMENT

Topology Control, Clustering, Time Synchronization, Localization and Positioning, Sensor Tasking and Control.

UNIT V DATA MANAGEMENT and SECIRUTY

Data management in WSN, Storage and indexing in sensor networks, Query processing in sensor, Data aggregation, Directed diffusion, Tiny aggregation, greedy aggregation, security in WSN.

REFERENCES:

- 1. Ian F. Akyildiz, Mehmet Can Vuran, "Wireless Sensor Networks" John Wiley, 2010
- 2. Yingshu Li, My T. Thai, Weili Wu, "Wireless Sensor Networks and Applications" Springer 2008
- 3. Holger Karl & Andreas Willig, " Protocols And Architectures for Wireless Sensor Networks", John Wiley, 2005.
- 4. Feng Zhao & Leonidas J. Guibas, "Wireless Sensor Networks- An Information Processing Approach", Elsevier, 2007.
- 5. Kazem Sohraby, Daniel Minoli, & Taieb Znati, "Wireless Sensor Networks-s
- 6. Technology, Protocols, And Applications", John Wiley, 2007.
- 7. Anna Hac, "Wireless Sensor Network Designs", John Wiley, 2003.
- 8. Bhaskar Krishnamachari, "Networking Wireless Sensors", Cambridge Press, 2005.
- 9. Mohammad Ilyas And Imad Mahgaob,"Handbook Of Sensor Networks: Compact Wireless And Wired Sensing Systems", CRC Press,2005.
- 10. Wayne Tomasi, "Introduction To Data Communication And Networking", Pearson Education, 2007.

Centre For Academic Courses Anna University, Chennal-800 025

9

9

9

9

9

TOTAL: 45 PERIODS

- The student would be able to appreciate the need for designing energy efficient sensor nodes and protocols for prolonging network lifetime.
- The student would be able to demonstrate an understanding of the different implementation challenges and the solution approaches.

AP8151

ADVANCED DIGITAL SYSTEM DESIGN

L T P C 3 0 0 3

9

9

OBJECTIVES:

- To introduce methods to analyze and design synchronous and asynchronous sequential circuits
- To introduce variable entered maps and techniques to simplify the Boolean expressions using these maps
- To explain the design procedures for developing complex system controllers using digital ICs

UNIT I SYNCHRONOUS SEQUENTIAL CIRCUIT DESIGN

Analysis of clocked synchronous sequential circuits – Moore / Mealy State diagrams, State Table, State Reduction and Assignment - Design of synchronous sequential circuits.

UNIT II ASYNCHRONOUS SEQUENTIAL CIRCUIT DESIGN

Analysis of asynchronous sequential circuit – Cycles – Races - Static, Dynamic and Essential hazards – Primitive Flow Table - State Reductions and State Assignment - Design of asynchronous sequential circuits.

UNIT III VEM AND INTRODUCTION TO MULTI-INPUT SYSTEM CONTROLLER DESIGN 9

Variable Entered Maps – simplification - System Controllers – Design Phases – MDS Diagram Generation – MDSD Symbology – Choosing the controller architecture – State Assignment – Next State decoder – Examples of 2s complement system and Pop Vending Machine – Concepts related to the use of conditional outputs.

UNIT IV SYSTEM CONTROLLERS USING COMBINATIONAL MSI / LSI CIRCUITS 9

Decoders and Multiplexers in system controllers – Indirect-Addressed MUX configuration – System controllers using ROM.

UNIT V SEQUENTIAL AND PROGRAMMABLE SYSTEM CONTROLLERS

System controllers using Shift Registers and Counters – General requirements of a programmable controller - Microinstructions – Programmable controllers with fixed instruction set.

TOTAL: 45 PERIODS

REFERENCES:

- 1 William I. Fletcher," An Engineering Approach to Digital Design", Prentice Hall India, 2011
- 2 Charles H.Roth Jr "Fundamentals of Logic Design" Thomson Learning 2004
- 3 Nripendra N Biswas "Logic Design Theory" Prentice Hall of India, 2001

Attested



- Ability to analyze and design sequential digital circuits
- Ability to understand the requirements and specifications of the system required for a given application
- Decide a suitable system controller architecture
- Design system controllers using different digital ICs

AP8153

EMBEDDED SYSTEMS DESIGN

OBJECTIVES:

- To expose the students to the fundamentals of embedded system design.
- To enable the students to understand and use embedded computing platform.
- To introduce networking principles in embedded devices.
- To introduce RTOS in embedded devices.

UNIT I EMBEDDED PROCESSORS

Embedded Computers, Characteristics of Embedded Computing Applications, Challenges in Embedded Computing system design, Embedded system design process- Requirements, Specification, Architectural Design, Designing Hardware and Software Components, System Integration, Formalism for System Design- Structural Description, Behavioural Description, Design Example: Model Train Controller, ARM processor- processor and memory organization.

UNIT II EMBEDDED PROCESSOR AND COMPUTING PLATFORM

Data operations, Flow of Control, SHARC processor- Memory organization, Data operations, Flow of Control, parallelism with instructions, CPU Bus configuration, ARM Bus, SHARC Bus, Memory devices, Input/output devices, Component interfacing, designing with microprocessor development and debugging, Design Example : Alarm Clock. Hybrid Architecture

UNIT III NETWORKS

Distributed Embedded Architecture- Hardware and Software Architectures, Networks for embedded systems- I2C, CAN Bus, SHARC link supports, Ethernet, Myrinet, Internet, Network-Based design-Communication Analysis, system performance Analysis, Hardware platform design, Allocation and scheduling, Design Example: Elevator Controller.

UNIT IV REAL-TIME CHARACTERISTICS

Clock driven Approach, weighted round robin Approach, Priority driven Approach, Dynamic Versus Static systems, effective release times and deadlines, Optimality of the Earliest deadline first (EDF) algorithm, challenges in validating timing constraints in priority driven systems, Off-line Versus On-line scheduling.

UNIT V SYSTEM DESIGN TECHNIQUES

Design Methodologies, Requirement Analysis, Specification, System Analysis and Architecture Design, Quality Assurance, Design Example: Telephone PBX- System Architecture, Ink jet printer-Hardware Design and Software Design, Personal Digital Assistants, Set-top Boxes.

TOTAL: 45 PERIODS

e For Academic Cour Anna University, Chennal-600 025.

L T P C 3 0 0 3

9

9

9

9

REFERENCES:

- 1. Wayne Wolf, "Computers as Components: Principles of Embedded Computing System Design", Morgan Kaufman Publishers.
- 2. Jane.W.S. Liu, "Real-Time systems", Pearson Education Asia.
- 3. C. M. Krishna and K. G. Shin, "Real-Time Systems", McGraw-Hill, 1997
- 4. Frank Vahid and Tony Givargis, "Embedded System Design: A Unified Hardware/Software Introduction", John Wiley & Sons.

OUTCOME:

Able to select and design suitable embedded systems for real world applications.

AP8251

DIGITAL CONTROL ENGINEERING

L T P C 3 0 0 3

OBJECTIVES:

- Students should acquire a fundamental understanding of digital control systems and design.
- To teach the fundamental concepts of Digital Control systems and mathematical modeling of the system
- To study the concept of time response and frequency response of the discrete time system
- To teach the basics of stability analysis of the digital system

UNIT I PRINCIPLES OF CONTROLLERS

Review of frequency and time response analysis and specifications of control systems, need for controllers, continues time compensations, continues time PI, PD, PID controllers, digital PID controllers.

UNIT II SIGNAL PROCESSING IN DIGITAL CONTROL

Sampling, time and frequency domain description, aliasing, hold operation, mathematical model of sample and hold, zero and first order hold, factors limiting the choice of sampling rate, reconstruction.

UNIT III MODELING AND ANALYSIS OF SAMPLED DATA CONTROL SYSTEM

Difference equation description, Z-transform method of description, pulse transfer function, time and frequency response of discrete time control systems, stability of digital control systems, Jury's stability test, state variable concepts, first companion, second companion, Jordan canonical models, discrete state variable models, elementary principles.

UNIT IV DESIGN OF DIGITAL CONTROL ALGORITHMS

Review of principle of compensator design, Z-plane specifications, digital compensator design using frequency response plots, discrete integrator, discrete differentiator, development of digital PID controller, transfer function, design in the Z-plane.

UNIT V PRACTICAL ASPECTS OF DIGITAL CONTROL ALGORITHMS

Algorithm development of PID control algorithms, software implementation, implementation using microprocessors and microcontrollers, finite word length effects, choice of data acquisition systems, microcontroller based temperature control systems, microcontroller based motor speed control systems.

TOTAL: 45 PERIODS

Attested

Centre For Academic Courses Anna University, Chennal-600 025.

9

9

9 שר

9

REFERENCES:

- 1. M.Gopal, "Digital Control and Static Variable Methods", Tata McGraw Hill, New Delhi, 1997.
- 2. John J. D'Azzo, "Constantive Houpios, Linear Control System Analysis and Design", Mc Graw Hill, 1995.
- 3. Kenneth J. Ayala, "The 8051 Microcontroller- Architecture, Programming and Applications", Penram International, 2nd Edition, 1996.

OUTCOMES:

- Acquire working knowledge of discrete system science-related mathematics.
- Design a discrete system, component or process to meet desired needs.
- Identify, formulate and solve discrete control engineering problems.
- Use the techniques, tools and skills related to discrete signals, computer science and modern discrete control engineering in modern engineering practice
- Communicate system related concepts effectively

IF8151

ADVANCED COMPUTER ARCHITECTURE

OBJECTIVES:

- To understand the evolution of computer architecture.
- To understand the state-of-the-art in computer architecture.
- To understand the design challenges in building a system.

UNIT I PIPELINING AND ILP

Fundamentals of Computer Design - Measuring and Reporting Performance - Instruction Level Parallelism and Its Exploitation - Concepts and Challenges - Overcoming Data Hazards with Dynamic Scheduling – Dynamic Branch Prediction - Speculation - Multiple Issue Processors – Case Studies.

UNIT II THREAD-LEVEL PARALLELISM

Multi-threading – Multiprocessors - Centralized and Distributed Shared Memory Architectures – Cache Coherence Issues - Performance Issues – Synchronization Issues – Models of Memory Consistency - Interconnection Networks – Buses, Crossbar and Multi-Stage Switches – Multi-Core Processor Architectures - Case Study.

UNIT III SIMD AND GPU ARCHITECTURES

SIMD Extensions for Multimedia – Graphics Processing Units – GPU Computational Structures – GPY ISA – GPU Memory Structures – Case Study.

UNIT IV MEMORY HIERARCHY DESIGN

Introduction - Optimizations of Cache Performance - Memory Technology and Optimizations – Name Mapping Implementations - Virtual Memory and Virtual Machines - Design of Memory Hierarchies - Case Studies.

UNIT V WAREHOUSE-SCALE COMPUTERS

Programming Models and Workloads – Storage Architectures – Physical Infrastructure – Cloud Infrastructure – Case Study

30

TOTAL: 45 PERIODS

Attested

Centre For Academic Cou Anna University, Chennai-600

11

L T P C 3 0 0 3

8

9

9

At the end of the course, the student will be able to:

- Compare and evaluate the performance of various architectures. •
- Design sub-systems to meet specific performance requirements.
- Analyze the requirements of large systems to select and build the right infrastructure.

REFERENCES:

- 1. John L. Hennessey and David A. Patterson, "Computer Architecture A quantitative approach", Morgan Kaufmann / Elsevier, Fifth edition, 2012.
- 2. Richard Y. Kain, "Advanced Computer Architecture a Systems Design Approach", PHI, 2011.

VL8071

LOW POWER VLSI DESIGN

OBJECTIVES:

- Identify sources of power in an IC.
- Identify the power reduction techniques based on technology independent and technology • dependent
- Power dissipation mechanism in various MOS logic style.
- Identify suitable techniques to reduce the power dissipation.
- Design memory circuits with low power dissipation. •

POWER DISSIPATION IN CMOS UNIT I

Hierarchy of limits of power - Sources of power consumption - Physics of power dissipation in CMOS FET devices – Basic principle of low power design.

UNIT II POWER OPTIMIZATION

Logic level power optimization – Circuit level low power design – circuit techniques for reducing power consumption in adders and multipliers.

UNIT III **DESIGN OF LOW POWER CMOS CIRCUITS**

Computer arithmetic techniques for low power system - reducing power consumption in memories low power clock, Inter connect and layout design - Advanced techniques -Special techniques.

UNIT IV POWER ESTIMATION

Power Estimation techniques – logic power estimation – Simulation power analysis – Probabilistic power analysis.

UNIT V SYNTHESIS AND SOFTWARE DESIGN FOR LOW POWER

Synthesis for low power – Behavioral level transform – software design for low power.

TOTAL: 45 PERIODS

REFERENCES:

- 1. Kaushik Roy and S.C.Prasad, "Low power CMOS VLSI circuit design", Wiley, 2000.
- 2. Dimitrios Soudris, Chirstian Pignet, Costas Goutis, "Designing CMOS Circuits for Low Power", Kluwer, 2002.
- 4. A.P.Chandrasekaran and R.W.Broadersen, "Low power digital CMOS design", Kluwer,1995.

Centre For Academic Course Anna University, Chennal-600 025

LTPC 3 0 0 3

9

9

9

- 5. Gary Yeap, "Practical low power digital VLSI design", Kluwer, 1998.
- 6. Abdelatif Belaouar, Mohamed.I.Elmasry, "Low power digital VLSI design", Kluwer, 1995.
- 7. James B.Kulo, Shih-Chia Lin, "Low voltage SOI CMOS VLSI devices and Circuits", John Wiley and sons. inc. 2001.

- The student will get to know the basics and advanced techniques in low power design which is a hot topic in today's market where the power plays major role.
- The reduction in power dissipation by an IC earns a lot including reduction in size, cost and etc.

VL8072

SOLID STATE DEVICE MODELING AND SIMULATION

LTPC 3 0 0 3

OBJECTIVES:

The three areas of circuit design, device modeling and CAD tools are the main pillars based on which all VLSI system designs are carried out. This course introduces the principles of device modeling wherein device physics and experimentally observed device performance characteristics combined so as to lead to predictable equations and expressions for device performance under various scenarios of excitation. The most widely used device models used by the industry including BSIM and EKV models discussed.

OUTCOME:

The student who completes this course will be in a position understand the procedures used to construct the complicated device models that are widely used in VLSI CAD tools. As the CMOS technology progresses, the student will be in a position to understand the changes introduced in the device models as well as contribute to the development of appropriate device models.

UNIT I MOSFET DEVICE PHYSICS

Band theory of solids, carrier transport mechanism, MOS capacitor - surface potential accumulation, depletion, inversion, electrostatic potential and charge distribution, threshold voltage, polysilicon work function, interface states and oxide traps, drain current model, sub-threshold characteristics.

UNIT II **MOSFET MODELING**

Basic modeling, SPICE Level-1, 2 and 3 models, Short channel effects, Advanced MOSFET modeling, RF modeling of MOS transistors, Equivalent circuit representation of MOS transistor, High frequency behavior of MOS transistor and A.C small signal modeling.

UNIT III NOISE MODELING

Noise sources in MOSFET, Flicker noise modeling, Thermal noise modeling, model for accurate distortion analysis, nonlinearities in CMOS devices and modeling, calculation of distortion in analog CMOS circuit.

UNIT IV **BSIM4 MOSFET MODELING**

Gate dielectric model, Enhanced model for effective DC and AC channel length and width, Threshold voltage model, Channel charge model, Mobility model, Source/drain resistance model, I-V model, gate tunneling current model, substrate current models, Capacitance models, High speed model, RF model, Noise model, Junction diode models, Layout-dependent parasitics model.

Centre For Academic Course Anna University, Chennal-800 025

9

9

9

UNIT V OTHER MOSFET MODELS

The EKV model, model features, long channel drain current model, modeling second order effects of the drain current, modeling of charge storage effects, Non-guasi-static modeling, Noise model, temperature effects, MOS model 9, MOSAI model, PSP model, Influence of process variation, Modeling of device mismatch for Analog/RF Applications.

REFERENCES

1. Trond Ytterdal, Yuhua Cheng and Tor A. Fjeldly, Wayne Wolf, "Device Modeling for Analog and RF CMOS

Circuit Design", John Wiley & Sons Ltd.

- 2. B. G. Streetman and S. Banarjee, "Solid State Electronic Devices", Prentice-Hall of India Pvt. Ltd. New Delhi, India.
- 3. A. B. Bhattacharyva, "Compact MOSFET Models for VLSI Design", John Wiley & Sons Inc., 2009.

TESTING OF VLSI CIRCUITS

VL8073

OBJECTIVE:

In the VLSI design industry, a significant portion of work force and resources are been deployed in the test and validation of VLSI designs. The complexity of multimillion transistor based VLSI deign calls for special techniques for efficiently testing and validating the VLSI design across all possible input, supply, speed and process corners. This has given rise to systematic areas of study in the form of design for test, automatic test pattern generation, fault diagnosis and these have all become very important areas from both research as well as routine industrial practice point of view.

The present course will introduce the student to the mathematical and scientific principles based on which systematic test and validation can be carried out on multimillion transistor VLSI design. OUTCOME:

The student who completes this course will be familiar with the principles used in the construction VLSI Design For Test (DFT) tools.

The student will be able to adapt these to his specific industrial needs, also contribute to the development of more efficient tools from the fault overage and speed point of view.

UNIT I BASICS OF TESTING AND FAULT MODELLING

Introduction to Testing - Faults in digital circuits - Modeling of faults - Logical Fault Models - Fault detection - Fault location - Fault dominance - Logic Simulation - Types of simulation - Delay models -Gate level Event-driven simulation.

UNIT II **TEST GENERATION FOR COMBINATIONAL AND SEQUENTIAL CIRCUITS**

Test generation for combinational logic circuits - Testable combinational logic circuit design -Test generation for sequential circuits - design of testable sequential circuits.

UNIT III **DESIGN FOR TESTABILITY**

Design for Testability - Ad-hoc design - Generic scan based design - Classical scan based design -System level DFT approaches.

UNIT IV SELF-TEST AND TEST ALGORITHMS

built-In Self Test - Test pattern generation for BIST - Circular BIST - BIST Architectures - Testable Memory Design - Test algorithms - Test generation for Embedded RAMs.

9

9

LTPC 3 0 0 3

TOTAL: 45 PERIODS

9

9

UNIT V FAULT DIAGNOSIS

Logic Level Diagnosis - Diagnosis by UUT reduction - Fault Diagnosis for Combinational Circuits - Self-checking design - System Level Diagnosis.

REFERENCES:

- 1. M. Abramovici, M.A. Breuer and A.D. Friedman, "Digital Systems and Testable Design", Jaico Publishing House, 2002.
- 2. P.K. Lala, "Digital Circuit Testing and Testability", Academic Press, 2002.
- 3. M.L. Bushnell and V.D. Agrawal, "Essentials of Electronic Testing for Digital, Memory and Mixed-Signal VLSI Circuits", Kluwer Academic Publishers, 2002.
- 4. A.L. Crouch, "Design Test for Digital IC's and Embedded Core Systems", Prentice all International, 2002.

VL8074

VLSI SIGNAL PROCESSING

OBJECTIVES:

- To introduce techniques for altering the existing DSP structures to suit VLSI implementations.
- To introduce efficient design of DSP architectures suitable for VLSI

UNIT I INTRODUCTION TO DSP SYSTEMS, PIPELINING AND PARALLEL PROCESSING OF FIR FILTERS

Introduction to DSP systems – Typical DSP algorithms, Data flow and Dependence graphs - critical path, Loop bound, iteration bound, Longest path matrix algorithm, Pipelining and Parallel processing of FIR filters, Pipelining and Parallel processing for low power.

UNIT II RETIMING, ALGORITHMIC STRENGTH REDUCTION

Retiming – definitions and properties, Unfolding – an algorithm for unfolding, properties of unfolding, sample period reduction and parallel processing application, Algorithmic strength reduction in filters and transforms – 2-parallel FIR filter, 2-parallel fast FIR filter, DCT architecture, rank-order filters, Odd-Even merge-sort architecture, parallel rank-order filters.

UNIT III FAST CONVOLUTION, PIPELINING AND PARALLEL PROCESSING OF IIR FILTERS

Fast convolution – Cook-Toom algorithm, modified Cook-Toom algorithm, Pipelined and parallel recursive filters – Look-Ahead pipelining in first-order IIR filters, Look-Ahead pipelining with power-of-2 decomposition, Clustered look-ahead pipelining, Parallel processing of IIR filters, combined pipelining and parallel processing of IIR filters.

UNIT IV BIT-LEVEL ARITHMETIC ARCHITECTURES

Bit-level arithmetic architectures – parallel multipliers with sign extension, parallel carry-ripple and carry-save multipliers, Design of Lyon's bit-serial multipliers using Horner's rule, bit-serial FIR filter, CSD representation, CSD multiplication using Horner's rule for precision improvement, Distributed Arithmetic fundamentals and FIR filters

UNIT V NUMERICAL STRENGTH REDUCTION, SYNCHRONOUS, WAVE AND ASYNCHRONOUS PIPELINING

Numerical strength reduction – subexpression elimination, multiple constant multiplication, iterative matching, synchronous pipelining and clocking styles, clock skew in edge-triggered single phase clocking, two-phase clocking, wave pipelining. Asynchronous pipelining bundled data versus dual rail protocol.

34

TOTAL: 45 PERIODS

Centre For Academic Courses Anna University, Chennal-600 025.

9

TOTAL: 45 PERIODS

9

9

L T P C 3 0 0 3

9


9

REFERENCES:

- 1. Keshab K. Parhi, "VLSI Digital Signal Processing Systems, Design and implementation ", Wiley, Interscience, 2007.
- 2. U. Meyer Baese, " Digital Signal Processing with Field Programmable Gate Arrays", Springer, Second Edition, 2004

OUTCOME:

1. Ability to modify the existing or new DSP architectures suitable for VLSI.



Attested

